

How to set your password to

# **BLACKBOARD**

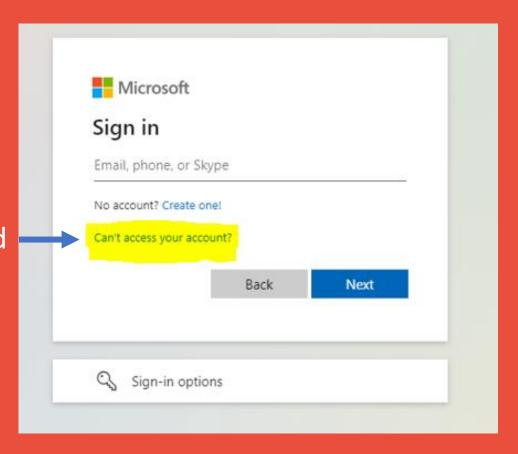
**UP International College** 





## Step 1:

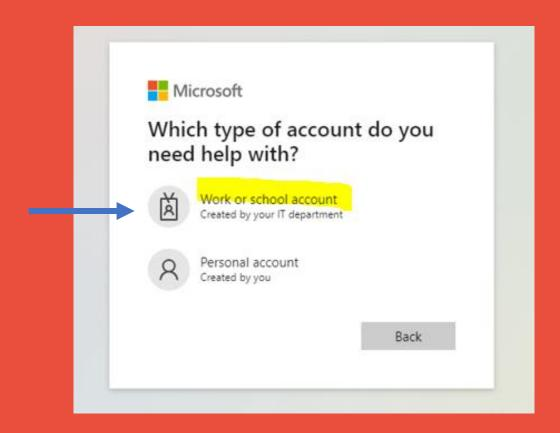
- Use Google Chrome
- Portal URL: https://portal.office.com
- Click "Can't access your account" as highlighted





## Step 2:

Choose "Work or school account"





## Step 3:

Enter your username: 270\*\*\*\*\*@upstudent.org

Enter the characters in the picture

Click Next

### Get back into your account

Who are you?

To recover your account, begin by entering your email or username and the characters in the picture or audio below.

Email or Username: \*

Example: user@contoso.onmicrosoft.com or user@contoso.com



Enter the characters in the picture or the words in the audio. \*

Cancel

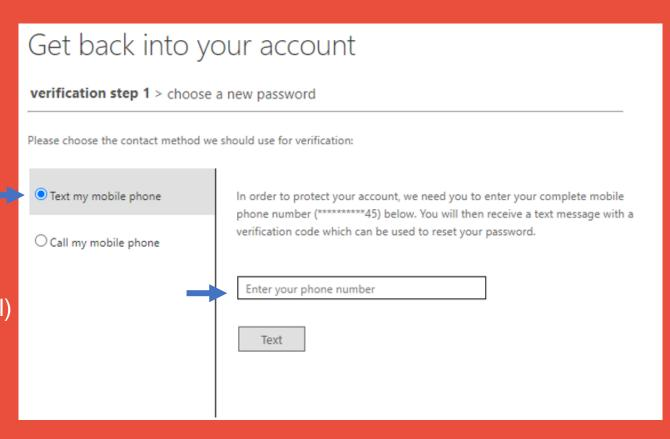


## Step 4:

Choose "Text my mobile phone"

Enter your Mobile No 00-00000000 (the same number you provided to school)

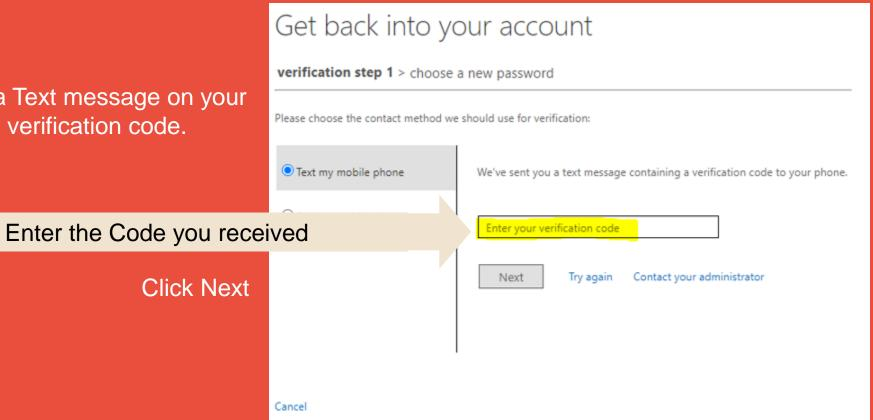
Click Text





## Step 5:

You should receive a Text message on your Mobile Phone with a verification code.





# Step 6:

You will then need to choose your own password

\* your password must be a minimum of 10 characters and contain at least 3 of the following 4 categories - Uppercase characters, Lowercase characters, numbers and Non-alphabetic characters (for example !, \$, #, %)

Remember your password and

you are all good to go! ©

verification step 1 ✓ > choose a new password
* Enter new password:
* Confirm new password:
Finish Cancel
m
<b>UP</b> DUCATION
Get back into your account  ✓ Your password has been reset
To sign in with your new password, <u>click here</u> .



## Blackboard homepage address:

https://blackboard.up.education

#### Possible issues:

Don't receive the verification code?

Email your Mobile Phone No again to studentsupport@up.education (with your name and ID number)

Still can't login? Or any other issues?



Contact our IT Support Team https://itsupport.up.education



# IMPORTANT INFORMATION TO USE

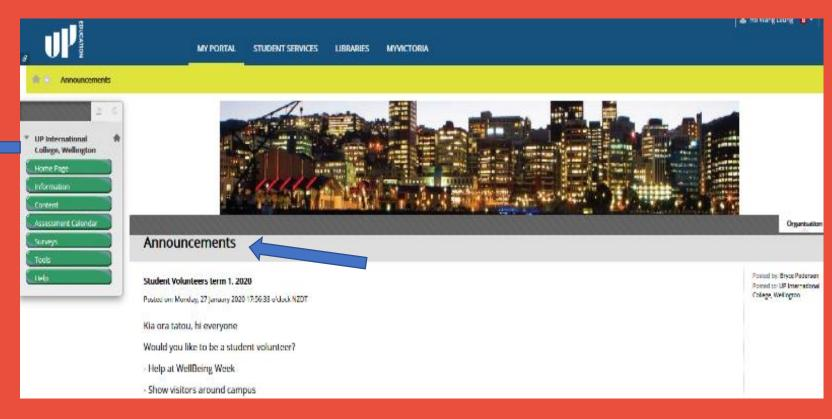
- School Announcements
- School Timetable
- School Attendance/ Student Profile
- Subject Blackboard Courses
- Student Assessment Results
- Academic Reports





### Check school announcement at home every day





Black board homepage



# Check your course notification or content

Click on the course on the top right of your screen

Possible issue and solution:

You can't find your course there or not showing the correct course

Email your student ID and course details to: Bryce.Pedersen@up.education Courses where you are: Instructor

**Biology** 

**Environmental Science 1** 

**Environmental Science 2** 

Media Studies 1

**Physics - Electromagnestism and Atomic Physics** 

Physics- Mechanical Systems and Wave Systems

**VUW FSP Calculus** 

**VUW FSP Economics for Business** 

VUW FSP English for Tertiary Study Part 1

VUW FSP English for Tertiary Study Part 2 A

VUW FSP English for Tertiary Study Part 2 B

**VUW FSP Introduction to Accounting** 

**VUW FSP Introductory Mathematics** 

**VUW FSP Macroeconomics** 

**VUW FSP Microeconomics** 

**VUW FSP NZ Culture and Society** 

**VUW FSP Statistics** 

**VUW Marketing Design and Strategy** 

**VUW Study Skills** 

**VUW Tourism 1** 

**VUW Tourism 2** 

Courses where you are Student



### ATTENDANCE STUDENT PROFILE ACADEMIC REPORTS

- Attendance this is where you will see your current attendance: P (present) A (absent)
- 2 Student Details this is where you can locate your Student ID
- Academic Report this is where you can locate your school report, your exam results, your academic letters





# Assessment Results

Click on 'My Marks' to get a report of all your assessment results.

#### **TOOLS**

Announcements

Calendar

My Marks

Tasks



## **Blackboard Advice for Students**

- Explore your courses. Try everything
- Download materials (eBooks, etc.)
- Do practice assessments (when available)
- Ask questions / Report problems